# Source Four™ Zoom

### 750W zoom profiles



## Specifications

#### Ellipsoidal luminaire 15°-30° and 25°-50°

- **Physical** Die cast and extruded aluminium construction
  - One-handed focus mechanism with positive lock (patents pending)
  - Rotating shutter assembly ±25°
  - Stainless steel shutters in a tri-plane assembly
  - Lens tube door provides easy access for lens cleaning
  - Positive locking double-clutch yoke
  - Scale markings for field angle and focus settings
  - Integral die cast colour frame / accessory holders and top mounted retainer
  - Thermally insulated handles and knobs
  - Steel yoke with two mounting positions
  - Slot for glass or stainless steel gobos
  - Slot with sliding cover for motorised gobo devices or optional iris
  - Integrated safety cable support

#### Electrical • 230-240V, 50Hz

- High temperature 3–conductor cable in a silicon rubber outer sleeve
- CE approved750W maximum

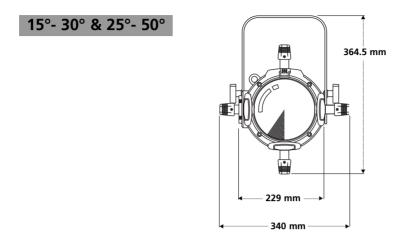
#### Lamp

- HPL compact tungsten filament lamp
- Patented filament geometry makes for extremely
- efficient light collection and transmission
- Integral die cast aluminium heat sink lamp base

#### **Optical** • The 15°–30° variant has two bi–convex lenses

- The 25°–50° uses a plano-convex front lens with a bi-convex rear lens
- Lenses have anti-reflective coating
- Faceted reflector with dichroic coating
- 95% of visible light transmitted through the optical train
- 90% of infrared radiation (heat) passes through the reflector
- Reflector and lenses secured with anti-vibration shock mounts
- Low gate and beam temperature, shutters will not warp or distort
- Tool free lamp centring (X/Y) and peak/flat (Z) adjustment knobs
- Positive locking X, Y and Z adjustments, unaffected by relamping

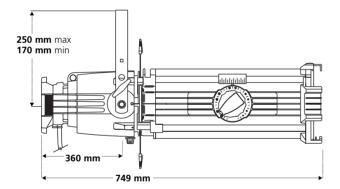


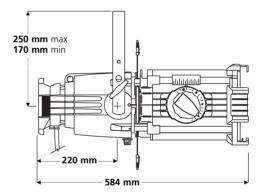


.....

15°- 30°

25°- 50°





#### Source Four Weights\*

	Luminaire Weight kg	Packed Weight kg	Packed Dimensions mm
15-30°	9.5	11.5	300 x 300 x 880
25°-50°	8.5	10.5	290 x 300 x 740
*Weights and	dimensions approximate	2	

Lamp code	Watts	Volts	Initial Lumens	Colour Temp.	Average Rated Life (hours)	I MF
HPL 750/230	750	230	19,400	3,200°	300	0.90
HPL 750/240	750	240	19,400	3,200°	300	0.90
HPL 575/230	575	230	14,900	3,200°	400	0.76
HPL 575/240	575	240	14,900	3,200°	400	0.76
HPL 575/230X	575	230	11,780	3,050°	1500	0.61
HPL 575/240X	575	240	11,780	3,050°	1500	0.64
HPL 375/230X	375	230	7,800	3,050°	1000	0.38
HPL 375/240X	375	240	7,800	3,050°	1000	0.38

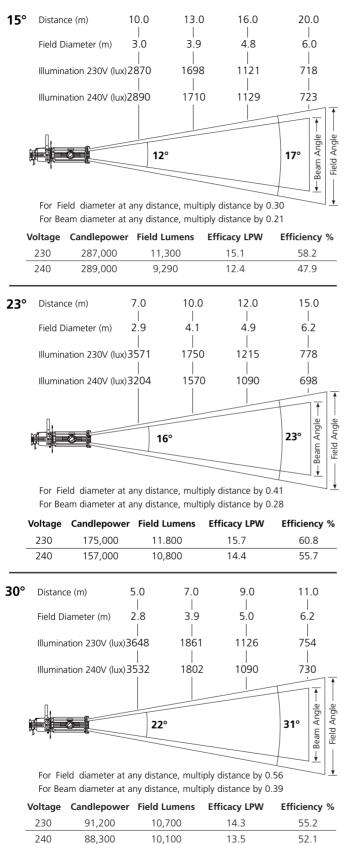
**Warning:** Use of lamps other than HPL will void CE safety approval and product warranty. Source Four Zoom is rated for 750W maximum.

**Note:** For illumination with any lamp, multiply the candlepower of a beam spread by the Multiplying Factor (MF) shown for that lamp.

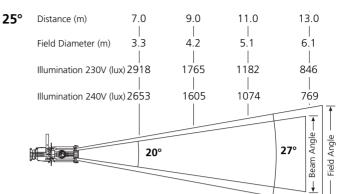
## Photometric Data

Source Four™ Zoom

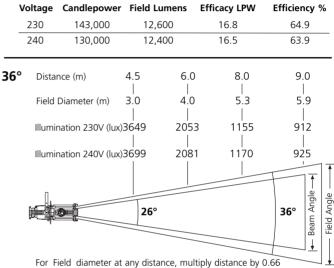
### Source Four Zoom 15°- 30°




### Source Four Zoom 25°- 50°



For Field diameter at any distance, multiply distance by 0.47For Beam diameter at any distance, multiply distance by 0.33



For Beam diameter at any distance, multiply distance by 0.63



All photometric data in this document was prepared using standard production luminaires, and the Prometric<sup>™</sup> measurement system. Luminaires were adjusted for a flat field and were tested with calibrated HPL 750/230V 19,400 and HPL 750/240V 19,400 lumen lamps at their rated voltage. All data normalised to nominal lamp lumens.

To determine illumination in footcandles or lux at any throw distance, divide candlepower by distance squared.

## Ordering information

#### Source Four Zoom

Part No	Description
7060A1240-0X	15°–30° Source Four Zoom (black)
7060A1242-0X	25°–50° Source Four Zoom (black)

Note: Available in black only

ETC Source Four Zooms CE are supplied with colour frame and cable to bare ends as standard.

#### Source Four Zoom Accessories

Part No	Description
7060A1075	Metal Gobo holder, B size
7060A1075-1	Glass Gobo holder, B size
7060A1022	Safety cable 800mm
7060A1012	Drop–in iris
7060A1020	Colour frame 190 x 190mm (included)
7060A1016	Donut 190 x 190mm
PSF1023	Top hat 190 x 190 x 153mm tube
7060A2028	Balanced yoke assembly kit



Europe Tel: +44 (0)20 8896 1000 • Fax: +44 (0)20 8896 2000 Americas Tel: +1 608 831 4116 • Fax: +1 608 836 1736 Asia Tel: +852 2799 1220 • Fax: +852 2799 9325 Email: mail@etceurope.com • Web: www.etcconnect.com



Copyright © 208% Electronic Theatre Controls, Inc., All Rights Reserved. All product information and specifications subject to change. Printed & \$%

Source Four™ products protected by U.S. Patent Numbers: 5,268,613 VcY 5,345,371# Japanese Patent Number: 2,501,772. US and International Patents Pending.